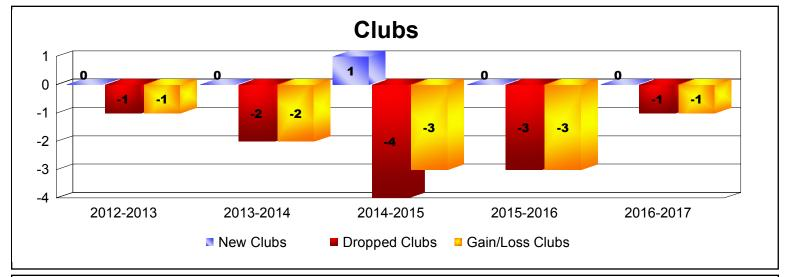
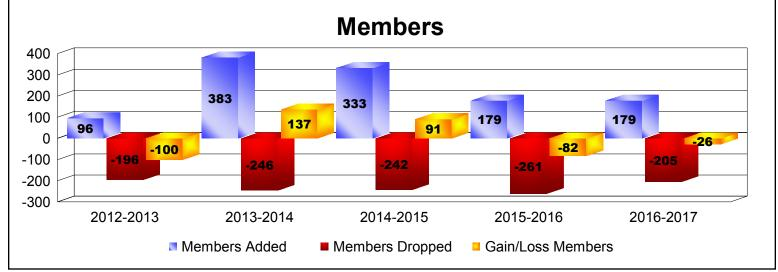
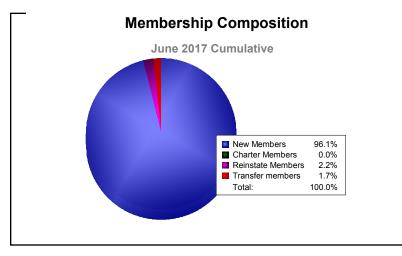
District 330 C

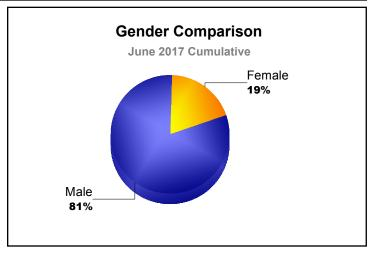
As of June 2017 Cumulative

Year	New Clubs	Dropped Clubs	Gain/ Loss Clubs	New Members	Charter Members	Reinstate Members	Transfer Members	Total Member Added	Total Members Dropped	Gain/ Loss Members
2012-2013	0	-1	-1	95	0	1	0	96	-196	-100
2013-2014	0	-2	-2	377	1	1	4	383	-246	137
2014-2015	1	-4	-3	284	20	2	27	333	-242	91
2015-2016	0	-3	-3	173	0	3	3	179	-261	-82
2016-2017	0	-1	-1	172	0	4	3	179	-205	-26
Average	0	-2	-2	220	4	2	7	234	-230	4









MBR0065 Page 1 of 1 7/21/2017 12:50:29PM